CORPORATE AND ECONOMY NEWS



•	Tata Consumer Products Q1 FY25 (Consolidated, YoY): Revenue up 16.3% at Rs
	4,352 crore versus Rs 3,741 crore. Ebitda up 22.4% at Rs 667 crore versus Rs
	545 crore. Margin at 15.3% versus 14.6%. Net profit down 12.4% at Rs 314 crore
	versus Rs 359 crore

- Torrent Power Q1 FY25 (Consolidated, YoY): Revenue up 23.3% at Rs 9,034 crore versus Rs 7,328 crore. Ebitda up 56.8% at Rs 1,858 crore versus Rs 1,185 crore. Ebitda margin at 20.6% versus 16.1%. Net profit up 87.2% at Rs 996 crore versus Rs 532 crore.
- Navin Fluorine International Q1 FY25 (Consolidated, YoY): Revenue up 6.6% at Rs 524 crore versus Rs 491 crore. Ebitda down 12.1% at Rs 100 crore versus Rs 114 crore. Margin at 19.2% versus 23.3%. Net profit down 16.8% at Rs 51 crore versus Rs 62 crore.
- Macrotech Developers Q1 FY25 (Consolidated, YoY): Revenue up 76% at Rs 2,847 crore versus Rs 1,617 crore. Ebitda at Rs 757 crore versus Rs 330 crore. Margin at 26.6% versus 20.4%. Net profit at Rs 476 crore versus Rs 179 crore.
- Indus Tower Q1 FY25 (Consolidated, YoY): Revenue up 2.6% at Rs 7,383 crore versus Rs 7,193 crore. Ebitda up 10.8% at Rs 4,545 crore versus Rs 4,102 crore. Margin at 61.6% versus 57%. Net profit up 3.9% at Rs 1,926 crore versus Rs 1,853 crore. Board approved proposal to buy back up to 5.7 crore equity at Rs 465 per share.
- Johnson Controls-Hitachi Q1 FY25 (YoY): Revenue up 75.6% at Rs 996 crore versus Rs 567 crore. Ebitda at Rs 57 crore versus Ebitda loss of Rs 36 crore. Ebitda margin at 5.7%. Net profit at Rs 36 crore versus loss of Rs 41 crore.
- GAIL (India) Q1 FY25 (Consolidated, YoY): Revenue up 6% at Rs 34,738 crore versus Rs 32,789 crore. Ebitda up 80% at Rs 4,790 crore versus Rs 2,660 crore. Margin at 13.8% versus 8.1%. Net profit up 77.5% at Rs 3,183 crore versus Rs 1,793 crore.
- Star Health and Allied Insurance Company Q1FY25- (YoY): Total income up 15.7% at Rs 3,692 crore versus Rs 3,190 crore. Net profit up 10.8% at Rs 319 crore versus Rs 288 crore.
- Mahindra and Mahindra Finance: The board approved raising up to Rs 1,500 crore via bonds. The size of the issue is Rs 250 crore, with a green shoe option up to Rs 1,250 crore.
- Adani Energy: The company opened QIP at a floor price of Rs 1,027.1 per share.
- Vedanta: The company received the go-ahead from 75% of its secured creditors
 for its planned split into six independent listed companies. The company has
 received a tax demand of Rs 1,289.1 crore from the National Faceless
 Assessment Centre for the assessment year 2021.
- **Lloyds Engineering:** The company announced the acquisition of a 77% majority stake in Techno Industries Private.
- Marico: The company received a 142 crore income tax demand for AY 21 on account of various transfer pricing adjustments made. The company plans to file a rectification application.
- South India Bank: The board approved raising up to Rs 750 crore through QIP or other means.
- Hindustan Zinc: The company received an income tax demand worth Rs 1,170 crore for AY 2021.

NADI	ET CCAN	
	ET SCAN I INDICES	
Index		Cha
BSE Sensex	Clsg 81455	Chg 0.12%
Nifty	24857	0.12%
Banknifty	51499	0.03%
Inida Vix	12.88	-0.50%
	L INDICES	-0.50%
DJIA	40743	0.50%
	17147	-1.28%
Nasdaq FTSE	8274	-0.22%
CAC	7475	0.42%
DAX	18411	0.42%
Nikkei	38386	-0.36%
	17277	1.61%
Hang Seng	NDEX (NSE	
IT SECTOR I	40776	-0.11%
Infra		
	9443	0.21%
Energy	43908	1.08%
FMCG	61819	-1.11%
Pharma	21541	-0.62%
Auto	26581	0.58%
Metals	9468	0.19%
Midcap	58623	0.45%
Nifty 500	23441 TRAENIT /INI	0.20%
DII/FII INVES	TIVIEIVI (IIV	•
DII		5,565
FII/FPI	torest Coi	-5,599
Top Open In		
Symbol	Curr	% Chg
INDIAMART	20.15%	3.60%
EXIDEIND	19.49%	-3.51%
GNFC	16.28%	3.11%
GODREJPROP	13.15%	1.64%
Top Open I		
COLPAL	-10.16%	4.81%
NAVINFLUOR	-8.46%	6.12%
SBICARD	-7.75%	2.12%
CROMPTON	-7.41%	3.41%
	MARKET	0.010/
USDINR	83.73	-0.01%
EURINR	90.65	0.11%
COMMOD		
Gold (\$/OZ)	2451.00	-0.04%
Silver(\$/OZ)	28.65	0.43%
Brent (\$/Bbl) Copper(\$/Lbs)	78.90 4.13	1.06% 1.04%
cohhei (3/ rn2)	4.13	1.04%

Source: in.investing.com; As on 8:10 am IST

Source: Bloombergquint, Economic Times, Business Standard, Business Line, Times of India, Mint, Indian Express, Business Today, Indian Express, Money Control, in.investing, Cnbctv18.



GLOBAL MARKETS

Global Market Update

The S&P 500 and Nasdaq closed lower on Tuesday, weighed down by weak chip and megacap shares ahead of earnings from heavyweight tech companies this week, but the Dow managed modest gains. The Dow Jones Industrial Average rose 203.40 points, or 0.5 percent, to 40,743.33, the S&P 500 lost 27.10 points, or 0.5 percent, to 5,436.44 and the Nasdaq Composite lost 222.78 points, or 1.28 percent, to 17,147.42.

Crude Oil

The S&P 500 and Nasdaq closed lower on Tuesday, weighed down by weak chip and megacap shares ahead of earnings from heavyweight tech companies this week, but the Dow managed modest gains. The Dow Jones Industrial Average rose 203.40 points, or 0.5 percent, to 40,743.33, the S&P 500 lost 27.10 points, or 0.5 percent, to 5,436.44 and the Nasdaq Composite lost 222.78 points, or 1.28 percent, to 17,147.42.

Gift Nifty

The GIFT Nifty is trading flat, indicating a muted start for the day. Nifty futures were trading at 24,927.5 at 07:00 am IST.



Nifty Outlook:

Domestic benchmark indices opened on a flat note on Tuesday, in line with global cues. The Nifty opened flat but, after an initial dip, witnessed a recovery that was short-lived, finally settling the day on a flat to positive note at 24,857. Technically, the index on a daily scale has formed a doji like candle, indicating uncertainty. Immediate support for the index is placed near 24,770, followed by 24,600. On the upside, 25,000 will act as a key hurdle for Nifty in the short term.

Bank Nifty Outlook:

The Bank Nifty index also opened on a flat note and witnessed selling pressure in the first half. However, the index recovered and finally settled the day on a flat to positive note at 51,499 levels. Technically, the index is encountering resistance from a falling trend line, which is placed near 52,300 levels. Thus, 52,000-52,300 will serve as a resistance zone for Bank Nifty, while on the downside, 51,000 will act as strong support.

Morning Notes



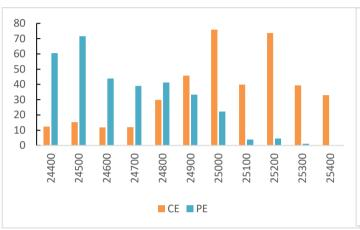


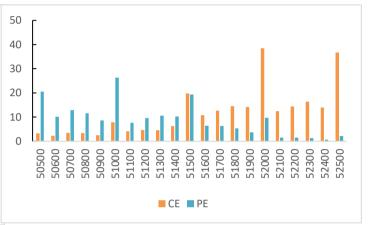
DERIVATIVES INDICATORS							
	Last Closing	Previous Day	Changes %	Out Come			
NIFTY AUG FUT	24929.10	24910.45	0.07%	Neutral			
NIFTY OI (Total)	15712650	15373675	2.20%	Neutrai			
BANKNIFTY JULY FUT	51520.30	51384.85	0.26%	Chart Covering			
BANKNIFTY OI (Total)	2942505	3052680	-3.61%	Short Covering			
NIFTY PCR - OI	1.23	1.14	7.89%	Neutral			
INDIA VIX	12.88	12.95	-0.50%	Neutral			

WEEKLY OPTION'S OPEN INTEREST

Nifty Option OI - 01 Aug (OI in Lakhs)

BankNifty Option OI - 31 July (OI in Lakhs)





FII DERIVATIVES STATISTICS (In Cr.)

Securities in Ban For Trade Date 31-JUL-2024: INDIACEM

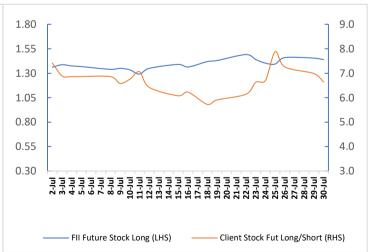
INDEX FUTURES	385.50
INDEX OPTIONS	53913.18
STOCK FUTURES	-2143.45
STOCK OPTIONS	-47.49

-47.49
Participant wise Open Interest (no. of contracts)

Fiis Vs Client Index Fut Long Short Ratio

Fiis Vs Client Stock Fut Long Short Ratio







Retail Research Technical & Fundamental Calls for the Month of July-2024

Positional Calls (For 1-3 Months)

(0 = 0 = 0 = 0 = 0 = 0 = 0 = 0 = 0 = 0							
Date	Company	Rec	Rec Price	Stop Loss	Target	Status	Net Returns%
05-Mar	TRIDENT	Accu	38.94	34.64	47.64-51.64	Open	
25-Jun	HAPPSTMNDS	Accu	820-840	795	900-950	Open	
27-Jun	BAJAJ_AUTO	Accu	9225-9425	8900	10000-10040	Open	
01-Jul	RELIANCE	Accu	3035-3115	2940	3300-3500	Open	
19-Jul	BAJAJFINSV	Accu	1598-1636	1560	1720-1800	Open	
25-Jul	NESTLEIND	Accu	2390-2470	2330	2650-2800	Open	
25-Jul	SCHAEFFLER	Accu	3825-4025	3600	4500-5000	Open	
26-Jul	LTF	Accu	170.5-176.5	164	195-205	Open	
26-Jun	RKFORGE	Accu	820-840	790	900-950	Open	
29-Jul	CARBORUNIV	Accu	1690-1730	1645	1840-1940	Open	
30-Jul	LTTS	Accu	5040-5170	4800	5540-5900	Open	
30-Jul	VBL	Accu	1540-1590	1495	1700-1800	Open	
30-Jul	IOC	Accu	172.5-182.5	167	195-210	Open	

Investment Idea (For Long Term)

Date	Company	Rec	Rec Price	Target	Status	Net Returns%
24-Nov	ADORWELD	Accu	1500-1520	1806	Open	
01-Jan	AIAENG	Accu	3650-3690	4909	Open	
03-Jan	TCI	Accu	825-835	1080	Open	
24-Jan	APLAPOLLO	Accu	1495-1505	2077	Open	
29-Jan	AUTOAXLES	Accu	2120-2130	2906	Open	
23-Feb	ASTRAL	Accu	2080-2100	2627	Open	
25-Apr	CAPLIPOINT	Accu	1320-1330	1675	Open	
21-Jun	PGEL	Accu	319-323	412	Booked	37.07%
02-Jul	TIMETECHNO	Accu	320-330	426	Open	

For More Information on Retail Research Products please visithttps://www.investmentz.com/research-services

Asit C. Mehta INVESTMENT INTERRMEDIATES LTD.

services.).

Disclosures

Retail Research Desk:

Devang Shah E: devang.shah@acm.co.in
Hrishikesh Yedve Ruchi Jain E: ruchi.jain@acm.co.in
Kamlesh Jain E: kamlesh.jain@acm.co.in

Email: retailresearch@acm.co.in

Research Analyst Registration Number: INH000002483 CIN: U65990MH1993PLC075388

CIN: U65990MH1993PLC075388

Download Investmentz app:







ACMIIL/its associates and its Research analysts have no financial interest in the companies covered on the report. ACMIIL/its associates and Research analysts did not have actual/beneficial ownership of one per cent or more in the companies being covered at the end of month immediately preceding the date of publication of the research report. ACMIIL/its associates or Research analysts have no material conflict of interest, have not received any compensation/benefits for any reason (including investment banking/ merchant banking or brokerage services) from either the companies concerned/third parties with respect to the companies covered in the past 12 months. ACMIIL/its associates and research analysts have neither managed or co-managed any public offering of securities of the companies covered nor engaged in market

ACMIIL is a SEBI registered Stock Broker, Merchant Banker, Portfolio Manager, Research Analyst and

Depository Participant. It is also a AMFI registered Mutual Fund Distributor. Its associate/group companies are

Asit C. Mehta Commodity Services Limited, Nucleus IT Enabled Services, and Asit C. Mehta Financial Services Limited (all providing services other than stock broking, merchant banking and portfolio management

Information pertaining to Asit C. Mehta Investment Interrmediates Limited (ACMIIL):

managed or co-managed any public offering of securities of the companies covered nor engaged in market making activity for the companies being covered. Further, the companies covered neither are/nor were a client during the 12 months preceding the date of the research report. Further, the Research analyst/s covering the companies covered herein have not served as an officer/director or employee of the companies being covered Disclaimer:

This report is based on information that we consider reliable, but we do not represent that it is accurate or complete and it should not be relied upon such. ACMIIL or any of its affiliates or employees shall not be in any way responsible for any loss or damage that may arise to any person from any inadvertent error in the information contained in the report. To enhance transparency we have incorporated a Disclosure of Interest Statement in this document. This should however not be treated as endorsement of the views expressed in the report.

You are also requested to refer to the disclaimer (which is deemed to be part and parcel and is applicable to this research report as well) :http://www.investmentz.com/disclaimer